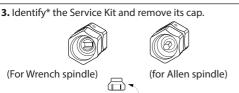
Danfoss

Installation Guide Spareparts Type GBC service kit



1. Choose the right Service Kit according to the valve size and the spindle type. GBC size Spindle 6-22s 42-79s 28-35s type Allen key 009G7011 009G7013 009G7015 Wrench 009G7012 009G7014 009G7016

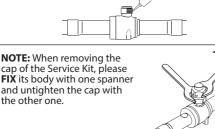


* The large Service Kit (42-79s) contains two sizes of allen spindles (6 mm and 8 mm). The size of the original spindle should be identified before fixing it. Choose the right spindle (6 mm or 8 mm). Both spindles are included in **009G7015**.

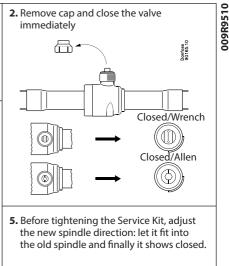
Note: The kit will be permanently locked to the valve by locktite glue. Please check the following before installation:

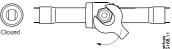
- The black gasket is in position and has no burrs on it.
- Check that the Service Kit is clean, no dirt/dust.
- Do not separate the spindle from the Service Kit when assembling.





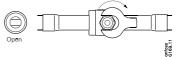
Final view





Torque Reference (approx.): 15 Nm for 009G7011, 009G7012 20 Nm for 009G7013, 009G7014 32 Nm for 009G7015, 009G7016 Detect the leakage, thighten again if necessary

6. Open the valve, then apply the new cap and tighten it.



Torque Reference (approx.): 15 Nm for 009G7011, 009G7012 20 Nm for 009G7013, 009G7014 32 Nm for 009G7015, 009G7016 Detect the leakage, thighten again if necessary

Danfoss 001701